

Portfolio Manager's Views

Investment Department



July 2024

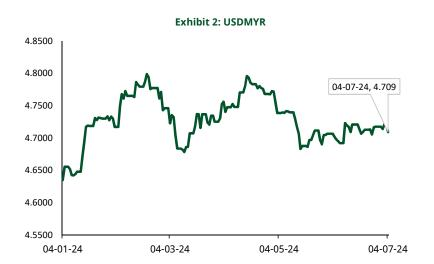
1. MALAYSIA & REGIONAL

- In June, Malaysia's market outperformed (see Exhibit 1). Recent US data show signs of a "Goldilocks" economy. Non-farm payrolls for Jun-24 came in at 206K, a tad higher than consensus. However, the surprise was the unemployment rate which came in at 4.1% (the highest since Oct-21). Other signs of cooler activity came from the core PCE which increased by 0.083% in May-24 the lowest increase since Nov-2020. Also 1Q GDP in US came in at 1.4% (3rd reading). Consensus estimates for 2Q GDP may have downside risk. Finally, May's core CPI of 0.16% MoM was 10 bps below expectations and the lowest since Aug-21. The recent flow of data provides sanguine conditions for equity markets and presages a FED rate cut in 2H of 2024.
- **For Malaysia,** we see a convergence in positive thematics such as data center investments, FDIs, supply chain relocation, Johor special economic zone and recovery in E&E exports. These themes will support the KLCI for the rest of 2024.
- We believe the KLCI's valuations remain undemanding ie. 2024 PER of 14.7x (10Y range 12.4x to 21.7x), PBR of 1.4x (10Y range 1.2x to 2.3x) and 2024 forecast DY of 4.1% (10Y range 2.7% to 5.3%). Our strategy is to invest in well-managed companies which have potential catalysts, growth and/or decent dividend yield. We believe the market has the potential to trade higher in the coming months.
 - **Feature of the Month SK Hynix Inc.** The company's leadership in next-generation memory LPDDR5 and HBM allows the company to be at the forefront of riding the AI boom. What is the outlook for SK Hynix Inc? The memory down cycle has come to an end, sales are picking up as the AI boom drives up memory chip demand which will in turn significantly enhance the profitability of SK Hynix. The semiconductor upcycle is likely to persist for the next 2 years.

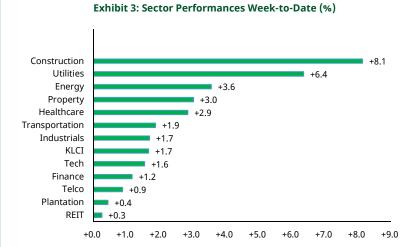
2. MALAYSIA MARKET REVIEW

Malaysia has been an outperformer in 2024.

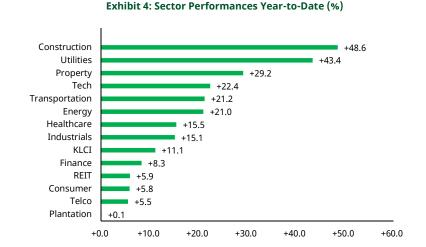




Construction and property sectors to capitalise onto key infrastructure projects, technology sector remains in focus with recovery in world semiconductor sales.



Source: Bloomberg, data as at 4 July 2024



Source: Bloomberg, data as at 4 July 2024

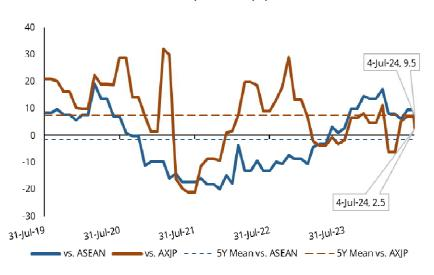
3. MALAYSIA VALUATIONS

KLCI's valuations remain undemanding. We have a positive stance on the market.

22

21

Exhibit 5: MY's PER Premium/Discount (%) to ASEAN & Asia



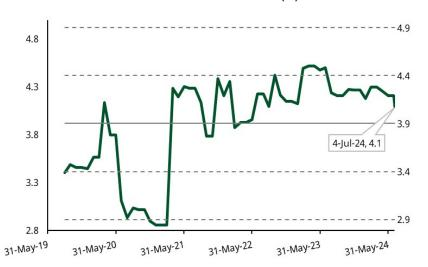
20 19 18 17 4-Jul-24, 14.7 16 15 14 13 12 31-May-20 31-May-22 31-May-19 31-May-21 31-May-23 31-May-24

Exhibit 6: KLCI's 2024 PER (x)

Exhibit 7: KLCI's 2024 PBR (x)



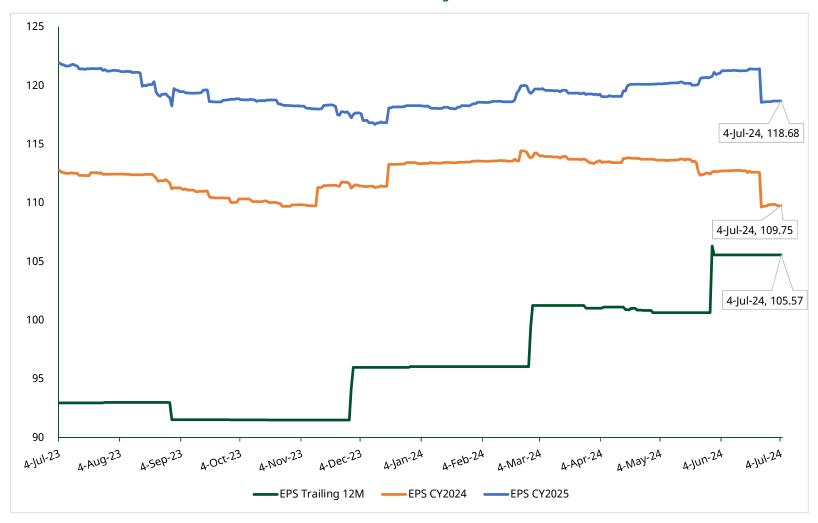




4. CONSENSUS EPS

KLCI earnings have been steady.

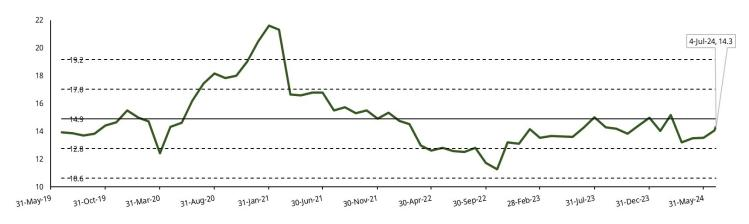
Exibit 9: 12M Trailing & 2024 & 2025 EPS



5. MSCI ASIA EX JAPAN PER & USD

Asia ex Japan is trading at a discount to historical averages.

Exhibit 10: MSCI AxJ Index's 2024 PER (x)



Source: Bloomberg

Fed poised to cut interest rates, dollar may drift downwards.

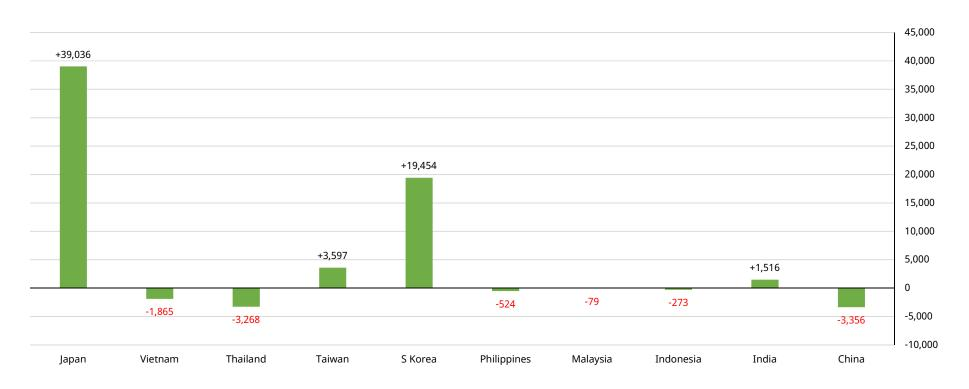
Exhibit 11: DXY Index



6. FUND FLOWS YTD-24

Inflows into North Asia, ASEAN is seeing Outflows.

Exhibit 12: Selected ASEAN Markets (Net USD mil)



7. FEATURE OF THE MONTH: SK HYNIX INC

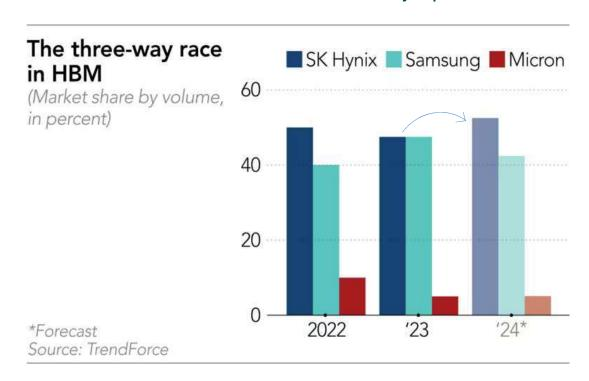
Disclaimer: The objective of this feature and other contents in this document is to familiarise ASTUTE clients with our views and ideas. The statements in the document are not intended as a recommendation to buy or sell any security. Prices of securities move up and down and may result in capital loss. Astute may own the securities mentioned in this document from time to time.

The world's second-largest maker of memory chips.

1

SK Hynix has the largest market share of High Bandwidth Memory (HBM) chips.

Exhibit 1: Market share of HBM memory chips



/. I

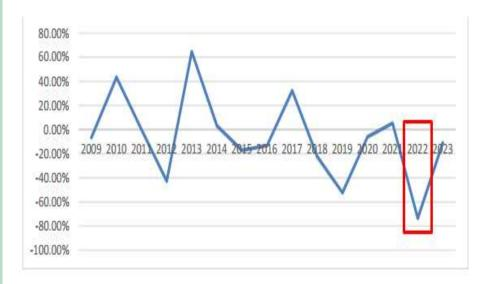
7.1 (CONT'D) SK HYNIX

Profits are improving strongly for SK Hynix.

2

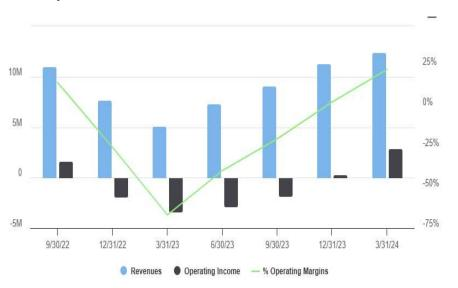
Inventory levels have been recovering since 2022. This indicates sales will improve in the future.

Exhibit 2: SK Hynix's memory inventory cycle is rebounding



Source: Company, Astute Fund Management Berhad

Exhibit 3: SK Hynix reported its highest profit in nearly two years in the latest quarter



Source: TIKR Terminal

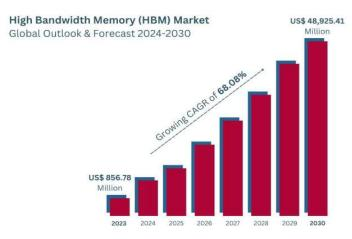
7.2 (CONT'D) SK HYNIX

As the market leader in HBM, SK Hynix is well positioned to capitalize on the AI upcycle.

3

The HBM market is poised for explosive growth, driven by the growing adoption of AI.

Exhibit 4: HBM market forecast



4

DRAM quarterly sales estimates will trend upward well into 2025. We are still early in the upcycle.

Exhibit 5: DRAM quarterly sales estimates

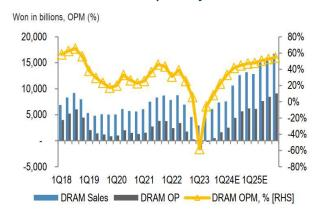


Exhibit 6: HBM will account for over 30% of total DRAM value from the current 8%

Estimated HBM Share of DRAM Bit Capacity and Market Value Proportion, 2023–2025

НВМ	2023	2024(E)	2025(F)
Output Out of Total DRAM	2%	5%	over 10%
Revenue Out of Total DRAM	8%	21%	over 30%

Source: TrendForce, May, 2024

7.3 (CONT'D) SK HYNIX

Remains undervalued compared to peers given its market position and ongoing HBM shortage.

5

We see further upside to the shares. Its continuous leadership in HBM will serve as a re-rating catalyst.



For Use of

DISCLAIMER

This document is prepared for general circulation and for information purposes only and under no circumstances should it be considered or intended as an offer to sell or a solicitation of an offer to buy the securities referred to herein. Investors should note that values of such securities, if any, may fluctuate and that each security's price or value may rise or fall. Opinions or recommendations contained herein are in form of technical ratings and fundamental ratings. Fundamental ratings include various financial data from the income statement, balance sheet, and cash flow statement items such as sales, profit, all important ratios, cash flows, working capital, cash conversion cycle and etc. over the past quarters and years. Technical ratings may differ from fundamental ratings as technical valuations apply different methodologies and are purely based on price and volume-related information extracted from the relevant jurisdiction's stock exchange in the equity analysis. Accordingly, investors' returns may be less than the original sum invested. Past performance is not indicative of future performance. This document is not intended to provide personal investment advice and does not take into account the specific investment objectives, the financial situation and the particular needs of persons who may receive or read this document. Investors should therefore seek financial, legal and other advice regarding the appropriateness of investing in any securities or the investment strategies discussed or recommended in this document. The information contained herein has been obtained from sources believed to be reliable but such sources have not been independently verified by Astute Fund Management Berhad ("AFMB") (formerly known as Apex Investment Services Berhad) and consequently no representation is made as to the accuracy or completeness of this document by AFMB and it should not be relied upon as such. Accordingly, AFMB and its officers, directors, associates, connected parties and/or employees (collectively, "Representatives") shall not be liable for any direct, indirect or consequential losses or damages that may arise from the use or reliance of this document. Any information, opinions or recommendations contained herein are subject to change at any time, without prior notice. This document may contain forward-looking statements which are often but not always identified by the use of words such as " anticipate", "believe", "estimate", intend", "plan", " expect", "forecast", "predict" and "project" and statements that an event or result "may", "will", "can", "should", "could " or "might" occur or be achieved and other similar expressions. Such forward-looking statements are based on assumptions made and information currently available to us and are subject to certain risks and uncertainties that could cause the actual results to differ materially from those expressed in any forward-looking statements. Readers are cautioned not to place undue relevance on these forward looking statements. AFMB expressly disclaims any obligation to update or revise any such forward-looking statements to reflect new information, events or circumstances after the date of this publication or to reflect the occurrence of unanticipated events. AFMB and its officers, directors and employees, including persons involved in the preparation or issuance of this document, may, to the extent permitted by law, from time to time participate or invest in financing transactions with the issuer(s) of the securities mentioned in this document, perform services for or solicit business from such issuers, and/or have a position or holding, or other material interest or effect transactions, in such securities or options thereon, or other investments related thereto. In addition, it may make markets in the securities mentioned in the material presented in this document. One or more directors, officers and/or employees of AFMB may be a director of the issuers of the securities mentioned in this document to the extent permitted by law. This document is prepared for the use of AFMB clients, consultants or Representatives and may not be reproduced, altered in any way, transmitted to, copied or distributed to any other party in whole or in part in any form or manner without the prior express written consent of AFMB. AFMB and its Representatives accepts no liability whatsoever for the actions of third parties in this respect. This document is not directed to or intended for distribution to or use by any person or entity who is a citizen or resident of or located in any locality, state, country or other jurisdiction where such distribution, publication, availability or use would be contrary to law or regulation. This document is for distribution only under such circumstances as may be permitted by applicable law. The securities described herein may not be eligible for sale in all jurisdictions or to certain categories of investors. Without prejudice to the foregoing, the reader is to note that additional disclaimers, warnings or qualifications may apply based on geographical location of the person or entity receiving this document.

This document has not been reviewed by the Securities Commission Malaysia ("SC"), Federation of Investment Managers Malaysia ("FIMM") and Employees Provident Fund ("EPF"). The SC, FIMM and EPF are not liable for this document and are not in any way associated with this document. The SC, FIMM and EPF are not responsible for the contents herein and do not make any representation on the accuracy or completeness of this document, either in whole or in part.

Data, charts and news sources are derived from Bloomberg. Portfolio Managers' Views are from Astute Fund Management Berhad.